

Supplemental Guide: Anesthesiology



November 2020

TABLE OF CONTENTS

INTRODUCTION	3
PATIENT CARE	4
Pre-Anesthetic Evaluation Peri-Operative Care and Management Application and Interpretation of Monitors Intra-Operative Care	
Airway Management Point-of-Care Ultrasound Situational Awareness and Crisis Management	13 15 17
Post-Operative CareCritical CareRegional (Peripheral and Neuraxial) Anesthesia	21 23
MEDICAL KNOWLEDGE	
Foundational KnowledgeClinical Reasoning	
SYSTEMS-BASED PRACTICE	29
Patient Safety and Quality Improvement	31
PRACTICE-BASED LEARNING AND IMPROVEMENT	35
Evidence-Based and Informed PracticeReflective Practice and Commitment to Personal Growth	
PROFESSIONALISM	39
Professional Behavior and Ethical Principles	42
INTERPERSONAL AND COMMUNICATION SKILLS	46
Patient- and Family-Centered Communication Interprofessional and Team Communication Communication within Health Care Systems	48
MAPPING OF 1.0 TO 2.0	52
MILESTONES RESOURCES	54

Milestones Supplemental Guide

This document provides additional guidance and examples for the Anesthesiology Milestones. This is not designed to indicate any specific requirements for each level, but to provide insight into the thinking of the Milestone Work Group.

Included in this document is the intent of each Milestone and examples of what a Clinical Competency Committee (CCC) might expect to be observed/assessed at each level. Also included are suggested assessment models and tools for each subcompetency, references, and other useful information.

Review this guide with the CCC and faculty members. As the program develops a shared mental model of the Milestones, consider creating an individualized guide (Supplemental Guide Template available) with institution/program-specific examples, assessment tools used by the program, and curricular components.

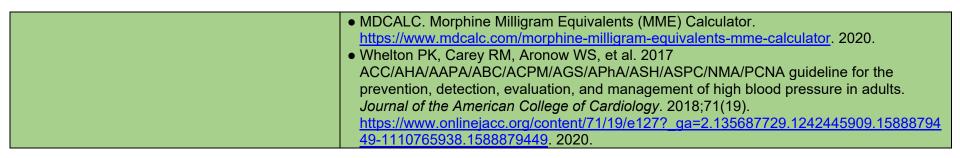
Additional tools and references, including the Milestones Guidebook, Clinical Competency Committee Guidebook, and Milestones Guidebook for Residents and Fellows, are available on the Resources page of the Milestones section of the ACGME website.

	Patient Care 1: Pre-Anesthetic Evaluation	
Overall Intent: To demonstrate the necessary skills to gather and interpret all relevant data in preparation for surgery; to determine		
necessary optimization, and to assign risk stratification in the pre-operative period		
Milestones	Examples	
Level 1 Performs basic chart review	Reviews patient's chart and identifies/reports that a patient with hypertension and diabetes requires preparation for a cholecystectomy	
Conducts patient interview, with direct	Obtains a basic history in a patient for cholecystectomy and identifies hypertension and	
supervision	diabetes as comorbidities	
Capervioleri	diabetes as comorbidities	
Conducts and interprets a physical examination, with direct supervision	Performs general physical examination in preparation for a cholecystectomy	
Level 2 Performs focused chart review, with indirect supervision	During a chart review, seeks serial blood pressure measurements, an electrocardiogram (EKG), serial finger sticks for glucose control, and an HbA1c level	
Interviews the patient and gathers pertinent information, with indirect supervision	While obtaining patient history, elucidates decreased exercise tolerance (e.g., cannot walk up two flights of stairs), shortness of breath or chest pain with exertion	
Conducts a focused physical examination, with indirect supervision	In addition to the standard cardiopulmonary and airway exams, identifies signs of poor glycemic control (e.g., wound healing) and neurovascular and cardiopulmonary findings	
Level 3 Interprets chart review information to assess need for further work-up	Discovers elevated glucose, hemoglobin A1C levels and refers patient to primary care doctor for tighter glucose control ahead of scheduled surgery	
Interprets information collected during patient interview, with assistance	Recognizes the risk of undiagnosed cardiovascular disease based on poor exercise tolerance or signs of end-organ damage due to poorly controlled diabetes	
Identifies comorbidities on physical examination that may require further evaluation, with indirect supervision	Distinguishes abnormal heart sounds and/or poor organ perfusion (i.e., altered mentation, poor capillary refill) consistent with cardiac dysfunction	
Level 4 Evaluates diagnostic data and provides risk stratification based on comorbidities and anesthetic implications	Reviews data specific to glucose control and cardiovascular status (e.g., echocardiogram) to calculate the modified cardiac risk index	
Independently identifies the need for additional evaluation and suggests therapeutic interventions	Considers that low exercise tolerance may be suggestive of cardiac decompensation and suggests optimization prior to surgery	

Independently identifies concerning physical exam findings that require further evaluation	Correlates physical exam findings suggestive of cardiac dysfunction and recommends further work up from cardiology (i.e., stress test)
Level 5 Independently identifies a previously	Auscultates a heart murmur and independently identifies a new diagnosis of aortic
undiagnosed condition	stenosis
Assessment Models or Tools	Chart review
	Direct observation
	Multisource feedback
	Objective structured clinical examination (OSCE)
Curriculum Mapping	•
Curriculum Mapping Notes or Resources	Heart Online. New York Heart Association (NYHA) classification.
	•
	Heart Online. New York Heart Association (NYHA) classification.
	Heart Online. New York Heart Association (NYHA) classification. https://www.heartonline.org.au/media/DRL/New York Heart Association (NYHA) classification.pdf . 2020. Joint British Diabetes Socities for Inpatient Care. Management of adults with
	 Heart Online. New York Heart Association (NYHA) classification. https://www.heartonline.org.au/media/DRL/New York Heart Association (NYHA) classification.pdf. 2020. Joint British Diabetes Socities for Inpatient Care. Management of adults with diabetesundergoing surgery and electiveprocedures: Improving standards.
	Heart Online. New York Heart Association (NYHA) classification. https://www.heartonline.org.au/media/DRL/New York Heart Association (NYHA) classification.pdf . 2020. Joint British Diabetes Socities for Inpatient Care. Management of adults with

Patient Care 2: Peri-Operative Care and Management Overall Intent: To develop and implement a patient/procedure-specific anesthetic plan	
Milestones	Examples
Level 1 Identifies the components of an anesthetic plan	Describes the need for general anesthesia with endotracheal intubation for a hypertensive and diabetic patient undergoing a laparoscopic cholecystectomy
Identifies the components of a pain management plan	Describes the need for opioid or non-opioid analgesics in the anesthetic plan
Identifies potential impact of anesthesia beyond intra-operative period	Explains that prolonged pain or post-operative nausea and vomiting may have a negative physiological and psychological impact on patient experience and recovery from surgery
Level 2 Develops an anesthetic plan for a healthy patient undergoing uncomplicated procedures	Describes the need for endotracheal intubation for a planned laparoscopic cholecystectomy and the strategies to mitigate hemodynamic changes that occur during abdominal insufflation; calculates the patient's intravenous (IV) fluid requirements to replace nothing by mouth (NPO) deficits and intra-operative demands
Implements simple peri-operative pain management plan	Describes a systematic approach to peri-operative pain, beginning with non-opioid analgesics; demonstrates knowledge of the role of opioid analgesics and the associated risks and benefits
Identifies patient specific risks factors for long- term anesthetic effects	• Explains that elderly patients may be at a higher risk for post-operative delirium or post-operative cognitive dysfunction, which may be further exacerbated by peri-operative administration of benzodiazepines and opioid analgesics
Level 3 Develops an anesthetic plan for patients with well-controlled comorbidities or undergoing complicated procedures	Documents the patient's compliance with the use of the prescribed antihypertensives and medications for glycemic control; determines the medical necessity of a course of perioperative beta blockers and addresses any glycemic abnormalities prior to surgery
Identifies patients with a history of chronic pain who require a modified peri-operative pain management plan	Documents the patient's pre-operative opioid analgesic regimen in Morphine Equivalent Daily Dose (MEDD) and anticipates the patient's potential increased analgesic and opioid requirements due to long-term use of opioids
Develops the anesthetic plan based on risk factors to mitigate the long-term impact of anesthesia	Develops an induction plan to minimize hemodynamic instability, minimizes use of opioid analgesics, and lowers minimum alveolar concentration in an elderly patient to achieve a balanced anesthetic plan

Level 4 Develops an anesthetic plan for patients with multiple, uncontrolled comorbidities, and undergoing complicated procedures	 Reviews the echocardiogram in a patient with moderate aortic stenosis and severe coronary artery disease, as well as a HbA1C of 8.2, and develops an induction plan to preserve cardiac output and plans for glycemic correction during a laparoscopic cholecystectomy, with a potential for an open procedure due to previous abdominal surgeries
Implements the anesthetic plan for patients with complex pain history and polypharmacy	Contacts the pain management physician and discusses the risks and benefits of pre- operative opioid reduction prior to planned surgery to reduce peri-operative opioid requirements; continues pre-operative prescribed sustained release opioid analgesics during the peri-operative period; implements opioid withdrawal mitigation strategies
Implements the anesthetic plan to mitigate the long-term impact of anesthesia	Uses enhanced recovery after surgery protocols to minimize long term impact of anesthesia; considers a thoracic epidural for post-operative pain control to minimize opioid analgesic utilization/requirements following an open cholecystectomy
Level 5 In collaboration with other specialists, develops protocols for multimodal analgesia plan for patients with a complex pain history and substance use disorder	Contacts the patient's addictionologist to coordinate continuation of the patient's methadone maintenance regimen during the peri-operative period and develops a plan for peri-operative analgesia including regional anesthesia adjuvant blocks [thoracic epidural infusions, Transversus Abdominis Plane Blocks (TAP) etc.], and IV medications such as nonsteroidal anti-inflammatory drugs (NSAIDs) and N-methyl-D-aspartate (NMDA) receptor antagonists, to minimize opioid analgesic use, and coordinates return of the patient's care to the addictionologist
Develops departmental or institutional protocols for reduction of the long-term impact of anesthesia	Serves on interdisciplinary task force investigating long term impact of anesthesia and ways to mitigate deleterious effects
Assessment Models or Tools	Chart review Direct observation Multisource feedback OSCE
Curriculum Mapping	
Notes or Resources	 American Pain Society. http://ampainsoc.org/. 2020. Centers for Disease Control and Preventation. Guidelines Resources. https://www.cdc.gov/drugoverdose/prescribing/resources.html. 2020. Edwards DA, Hedrick TL, Jayaram J, et al. American Society for Enhanced Recovery and Perioperative Quality Initiative joint consensus statement on perioperative management of patients on preoperative opioid therapy. https://erassociety.org/guidelines/list-of-guidelines/.2020. ERAS Society. List of Guidelines. https://erassociety.org/guidelines/list-of-guidelines/.2020.



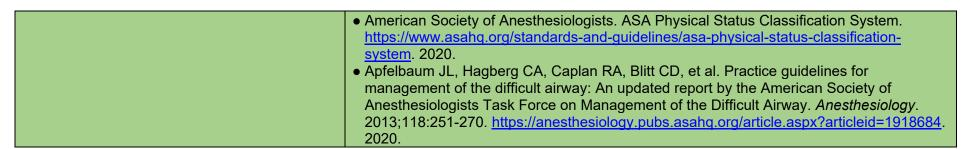
Patient Care 3: Application and Interpretation of Monitors Overall Intent: To demonstrate proficiency in the use of monitors in anesthesia practice and interpretation and application of data	
Milestones	Examples
Level 1 Identifies standard monitors	Describes American Society of Anesthesiologists (ASA) guidelines for basic monitoring of patients undergoing anesthesia
Applies standard monitors to patients	Chooses correct blood pressure cuff size, applies five lead EKG monitor correctly, and chooses appropriate pulse oximetry site for the scheduled procedure
Interprets standard monitoring data	Describes normal reference ranges for blood pressure, heart rate, pulse oximetry, temperature, and end-tidal carbon dioxide
Level 2 Independently selects central and arterial catheters based on patient comorbidities and procedure	Summarizes appropriate uses and contraindications for central and arterial catheterization; explains the rationale for close blood pressure monitoring in an uncontrolled, hypertensive patient, and how the insertion of the arterial line will enhance patient care
Inserts central and arterial catheters, with supervision	Describes applicable anatomy, procures and prepares appropriate equipment, demonstrates proper sterile technique, and secures and labels lines mitigating improper use and dislodgement
Addresses malfunctions in standard monitors and interprets data from central and arterial lines, with supervision	 Identifies dampening or artifact in arterial waveforms and suggests ways to improve tracings; lists and interprets normal components of arterial and central venous pressure tracing after proper calibration
Level 3 Selects advanced monitors based on patient comorbidities and procedure, with supervision	Develops a plan for awake insertion of arterial and central pressure monitoring in a patient with severe aortic stenosis and pulmonary hypertension and discusses the risks and benefits of transesophageal echocardiogram use in this patient's anesthetic plan
Inserts or applies advanced monitors, with supervision	Safely inserts transesophageal echocardiogram probe, pulmonary artery catheter, or other advanced monitors with guidance during an anesthetic
Recognizes and addresses malfunctions in advanced monitors and interprets data, with supervision	Expresses concern when unable to advance a transesophageal echocardiogram probe and asks for guidance and help in doing so

Level 4 Independently selects advanced monitors based on patient comorbidities and procedure	Advocates for the use of intra-operative transesophageal echocardiogram as part of an anesthetic plan and obtains informed consent for its use prior to induction of anesthesia
Independently inserts or applies advanced invasive monitors	Inserts and advances transesophageal echocardiogram probe for optimal viewing
Independently interprets data, recognizes, and addresses malfunctions in monitors and other anesthesia equipment	 Differentiates hyper- versus hypo-kinetic wall motion abnormalities on transesophageal echocardiogram, distinguishes between grossly normal versus abnormal valve function to customize anesthetic management based on real time findings, and identifies artifact Uses transesophageal echocardiogram data to direct fluid and vaso-active drug therapies
Level 5 Functions as a consultant for difficult advanced monitor placement	Uses advanced monitors in either unusual congenital or acquired anatomical variants
Participates in the research and/or development	Pioneers novel or state-of-the-art use of technology to advance patient management or
of protocols for monitoring technology	monitoring in complicated settings, and to enhance patient safety
Assessment Models or Tools	Chart review
	Direct observation
	Multisource feedback
	• OSCE
Curriculum Mapping	
Notes or Resources	 American Society of Anesthesiologists. Standards for Basic Anesthetic Monitoring. https://www.asahq.org/standards-and-guidelines/standards-for-basic-anesthetic-monitoring. 2020.
	American Society of Echocardiography. Guidelines by Topic.
	https://www.asecho.org/guidelines/guidelines-standards/. 2020.

Patient Care 4: Intra-Operative Care Overall Intent: To safely deliver an anesthetic to all patients intra-operatively	
Milestones	Examples
Level 1 Assists in the initiation of the anesthetic	Pre-oxygenates the patient prior to induction of general anesthesia
Assists in maintenance of anesthetic care	Remains vigilant with monitoring of vital signs, urine output, and IV fluid administration
Assists with emergence from anesthesia	Ensures suction catheter is in working order and oral airway is available
Level 2 Plans and initiates the anesthetic for healthy patients undergoing uncomplicated procedures	Prepares induction medications and identifies correct doses for induction
Manages expected events during anesthetic	Recognizes hypotension and administers pressors with supervision
care, with supervision	Describes muscle relaxant duration and re-doses appropriately
Anticipates and manages expected events	Suctions patients prior to extubation
during emergence, with supervision	Recognizes emergence agitation and ensures patient safety
Level 3 Plans and initiates the anesthetic in a patient with well-controlled comorbidities, or undergoing complicated procedures	 Prepares induction medications and doses for a chronic hypertensive patient or a patient for a Whipple procedure
Independently manages expected events during anesthetic care	Independently recognizes hypotension associated with tachycardia and prolonged NPO status and treats with fluids
Anticipates and manages unexpected events during emergence, with supervision	Recognizes laryngospasm, administers positive pressure ventilation and calls for help, with supervision

Level 4 Independently plans and initiates the anesthetic in a patient with multiple, uncontrolled comorbidities undergoing complicated procedures	Prepares operating room for awake fiberoptic intubation in a patient with unstable cervical spine undergoing posterior spinal fusion
Independently manages unexpected events during anesthetic care	Recognizes acute coronary syndrome, considers etiologies and treats hypotension in a diabetic patient undergoing a Whipple procedure
Independently anticipates and manages unexpected events during emergence	Independently recognizes laryngospasm and administers positive pressure ventilation, calls for help and prepares medications for reintubation
Level 5 Manages rare events during anesthetic care	Recognizes malignant hyperthermia, calls for help, and leads the team to call Malignant Hyperthermia Association of the United States hotline and administer dantrolene
Manages rare events during emergence	Independently diagnosis and mages serotonin syndrome in the recovery room
Assessment Models or Tools	Direct observationOSCESimulation
Curriculum Mapping	
Notes or Resources	 American Heart Association. Acute Coronary Syndrome. https://www.heart.org/en/health-topics/heart-attack/about-heart-attacks/acute-coronary-syndrome. 2020. American Society of Anesthesiologists. Standards for Basic Anesthetic Monitoring. https://www.asahq.org/standards-and-guidelines/standards-for-basic-anesthetic-monitoring. 2020. Goldhaber-Fiebert S, Lei V, Jackson ML, McCowan K. Simulation-based team training: Crisis resource management and the use of emergency manuals in the OR. https://www.mededportal.org/doi/10.15766/mep_2374-8265.9992. 2020. Movalija J, Henry A, Ellinas H. Anesthesia core skill simulation package for anesthesia newbies. https://www.mededportal.org/doi/10.15766/mep_2374-8265.9051. 2020.

Patient Care 5: Airway Management	
Overall Intent: To prepare and manage patient's airway	
Milestones	Examples
Level 1 Performs basic airway assessment	Assigns Mallampati score
Performs bag-mask ventilation in uncomplicated airway	Performs bag-mask ventilation for an uncomplicated induction in a healthy 21-year-old patient
Level 2 Uses the airway exam and identifiable risk factors to formulate a patient-specific plan	Secures videolaryngoscope for a patient who is Mallampati 2 with limited neck range motion
Prepares basic equipment and manages an uncomplicated airway	Checks laryngoscope light, endotracheal tube balloon and intubates 21-year-old patient's Mallampati 2 airway
Level 3 Devises airway management plans that address contingencies, with supervision	 With supervision: Plans indirect laryngoscopy for a patient with body mass index (BMI) of 45 and Mallampati 3 airway, and ensures availability of supraglottic device and boogie
Prepares and incorporates advanced equipment in the management of a complicated airway, with supervision	 Selects appropriate size of supraglottic device, ensures functionality of fiberoptic scope Successfully manages a difficult airway using advanced techniques
Level 4 Independently devises airway management plans that address contingencies	Independently: Plans indirect laryngoscopy for a patient with a BMI of 45 and a Mallampati 3 airway, and ensures availability of supraglottic device and boogie
Independently prepares and incorporates advanced equipment in the management of a complicated airway	 Selects appropriate size of supraglottic device, ensures functionality of fiberoptic scope Successfully manages a difficult airway using advanced techniques
Level 5 Functions as an expert in an airway crisis for complicated airways	 Manages fiberoptic intubation for an intensive care unit (ICU) patient with a known critical airway who self-extubated and calls otolaryngologist to bedside for potential surgical airway
Assessment Models or Tools	Direct observationOSCESimulation
Curriculum Mapping	
Notes or Resources	 Abouleish AE, Leib ML, Cohen NH. ASA provides examples to each ASA physical status class. ASA Monitor. 2015;79:38-49. https://monitor.pubs.asahq.org/article.aspx?articleid=2434536. 2020.



Patient Care 6: Point-of-Care Ultrasound Overall Intent: To conduct and interpret point-of-care ultrasounds	
Milestones	Examples
Level 1 Lists and explains the basic science and terminology of ultrasound	Explains the differences and components of commonly used ultrasound probes in anesthesiology
Identifies relevant anatomy using ultrasound	 Explains how frequency and wavelength interact in creating an ultrasound image; using ultrasound, identifies anatomical tissues (e.g., muscle, bone, fat, fluid) for placement of a peripheral IV or central venous catheter
Uses ultrasound for vascular access in routine situations, with supervision	• Using ultrasound, identifies the radial artery (and surrounding structures) for placement of an arterial catheter, with supervision
Level 2 Selects ultrasound equipment for procedures, with supervision	 Prepares ultrasound equipment in sterile fashion and selects the appropriate probe/needle for placement of an interscalene block Identifies carotid artery, internal jugular vein, anterior and middle scalene muscles,
Conducts point-of-care ultrasound, with supervision	sternocleidomastoid lateral border and obtains an ultrasound image for placement of an interscalene block, with supervision
	Obtains a focused transthoracic echo (fTTE) to assess pre-induction volume status
Uses ultrasound for vascular access in routine situations	Using ultrasound, independently identifies the radial artery (and surrounding structures) for placement of an arterial catheter
Level 3 Selects ultrasound equipment for a patient with difficult anatomy, with supervision	Selects appropriate ultrasound probe and optimizes ultrasound image for an obese patient receiving an interscalene block
Interprets point-of-care ultrasound, with supervision	Obtains an fTTE and interprets it for regional wall motion abnormalities with guidance Obtains abdominal ultrasound to assess gastric contents/NPO status
Uses ultrasound for vascular access in complex situations, with supervision	Using ultrasound, visualizes the internal jugular vein and the carotid artery in placing a central venous catheter in a patient with coagulopathy and poor peripheral access
Level 4 Independently selects proper ultrasound equipment and settings for indicated scenarios	 Selects appropriate ultrasound probe, optimizes ultrasound images and performs cardiopulmonary exam to identify causes of respiratory distress (pneumothorax, pleural effusion, regional wall motion abnormalities) in a critically ill patient
Independently conducts and interprets point-of- care ultrasound	Independently performs a fTTE in a critically ill patient in respiratory distress and interprets it for regional wall abnormalities (congestive heart failure)

Independently uses ultrasound for vascular access in complex situations	 Independently uses ultrasound to manage a difficult airway (e.g., identifies cricothyroid membrane) Uses ultrasound to obtain peripheral vascular access in a patient with substance use disorder using intravenous drugs who has history of difficult access and refuses a central venous catheter
Level 5 Participates in research of emerging ultrasound procedures	Reviews the literature to evaluate the utility of ultrasound in the placement of endotracheal tube in a patient with cervical stenosis and presents findings at regional and national conferences
Participates in the development of institutional protocols for point-of-care ultrasound	 Creates an institutional protocol to incorporate ultrasound in acute airway management outside the operating room Creates NPO guidelines that include the use of point-of-care ultrasound in the evaluation of gastric contents to assess aspiration risk
Assessment Models or Tools	Direct observationOSCESimulation
Curriculum Mapping	
Notes or Resources	 American Society of Regional Anesthesia and Pain Medicine. Why PoCUS? https://www.asra.com/page/310/why-pocus. 2020. Canty DJ, Royse CF, Kilpatrick D, Bowman L, Royse AG. The impact of focused transthoracic echocardiography in the pre-operative clinic. <i>Anaesthesia</i>. 2012;67(6):618-625. https://pubmed.ncbi.nlm.nih.gov/22352785/. 2020. New York School of Regional Anesthesia. Ultrasound-Guided Interscalene Brachial Plexus Block. https://www.nysora.com/techniques/upper-extremity/ultrasound-quided-interscalene-brachial-plexus-block/. 2020. Ramsingh D, Bronshteyn YS, Haskins S, Zimmerman J. Perioperative Point-of-Care Ultrasound: From concept to application. <i>Anesthesiology</i>. 2020;132:908-916. https://anesthesiology.pubs.asahq.org/article.aspx?articleid=2759442. 2020. The Society of Point of Care Ultrasound. POCUS Practice Guidelines. https://spocus.org/admin-resources/practice-quidelines/. 2020. Youtube – MedCram. Introduction to Point of Care Ultrasound (POCUS) – Basics. https://www.youtube.com/watch?v=7Yfe2vOpFmY. 2020.

Milestones	Examples
Level 1 Demonstrates vigilance during clinical care	 Limits use of personal electronic devices to calculate fluids, medication doses, or other patient care activities in the operating room Demonstrates continuous survey of the environment that includes monitors and surgical field
Articulates causes of common peri-operative crisis situations	Describes differential diagnosis for hypoxia
Responds to crisis situations as a reliable team member	Actively seeks ways to assist in care of the trauma patient
Level 2 Demonstrates awareness of case flow and developments throughout a procedure	Informs attending of infiltrated IV intra-operatively
Recognizes crisis situations; calls for help	Identifies unintended extubation and immediately calls for help
Participates in management during crisis situations	Establishes large bore IV access in the care of the trauma patient
Level 3 Demonstrates awareness of case flow and developments throughout a procedure, including those outside of one's own immediate control, with supervision	Informs attending of EKG changes, considers differential diagnosis requiring changes in the anesthetic plan
Anticipates impending crisis and identifies possible etiologies with supervision	Recognizes subtle signs of excessive blood loss and prepares for massive transfusion, with supervision
Initiates management and resolves crisis situations, with supervision	Activates massive transfusion protocol and executes balanced resuscitation, with supervision
Level 4 Independently demonstrates awareness of case flow and developments throughout a procedure, including those outside of one's own immediate control	Informs attending of EKG changes requiring change in the anesthetic plan and after considering a differential diagnosis, makes adjustments in anesthesia provided

Independently anticipates impending crisis and identifies possible etiologies	Independently recognizes subtle signs of excessive blood loss and prepares for massive transfusion
Independently initiates management and resolves crisis situations	Independently activates massive transfusion protocol and executes balanced resuscitation
Level 5 Leads the health care team in the management of crisis situations	• In the setting of conflicting opinions, recognizes acute surgical blood loss and initiates crisis response
Assessment Models or Tools	 Direct observation Mock orals Multisource feedback OSCE Simulation
Curriculum Mapping	•
Notes or Resources	 Anesthesia Patient Safety Foundation. Distractions in the Operating Room: An Anesthesia Professional's Liability? https://www.apsf.org/article/distractions-in-the-operating-room-an-anesthesia-professionals-liability/. 2020. Athlos Academies. Top 10 Takeaways from Crucial Conversations. https://athlosacademies.org/top-10-takeaways-from-crucial-conversations/. 2020. McIlvaine WB. Situational awareness in the operating room: A primer for the anesthesiologist. Seminars Anesthesia Perioperative. <i>Med Pain</i>. 2007;26:167-172. doi:10.1053/j.sane. UpToDate. Massive Blood Transfusion. https://www.uptodate.com/contents/massive-blood-transfusion. 2020.

Patient Care 8: Post-Operative Care Overall Intent: To effectively manage routine post-operative care and complications related to anesthesia	
Milestones	Examples
Level 1 Outlines post-operative disposition options for patients	• Lists home, floor, telemetry, step-down, or ICU as possible dispositions for a patient
Lists complications commonly encountered post-operatively	• Identifies post-operative nausea and vomiting, pain, hypoxia, residual muscle weakness, delirium, etc.
Level 2 Plans disposition for uncomplicated procedures	Identifies need to admit a planned outpatient with chronic lung disease for an acute exacerbation
Diagnoses, manages, and documents commonly encountered complications arising from anesthetic care, with supervision	Recognizes a corneal abrasion, implements treatment and documents the complication in the electronic health record (EHR)
Level 3 Identifies unexpected changes in patient status meriting change in disposition, with supervision	With supervision: Identifies respiratory failure in the post-anesthesia care unit (PACU) and the need for reintubation and ICU admission
Diagnoses, manages, and documents uncommon complications arising from anesthetic care, with supervision	Recognizes serotonin syndrome, implements treatment, and documents the complication in the EHR
Level 4 Independently identifies unexpected changes in patient status meriting change in disposition	Independently: Identifies respiratory failure in the PACU and the need for reintubation and ICU admission and informs attending
Independently diagnoses, manages, and documents uncommon complications arising from anesthetic care	 Recognizes serotonin syndrome, implements treatment, and documents the complication in the EHR and informs attending
Level 5 Develops protocols for disposition based on procedure and patient comorbidities	Develops a sleep apnea protocol for post-operative disposition
Assessment Models or Tools	 Direct observation Morbidity and mortality presentation/committees Mock orals Multisource feedback OSCE Simulation

Curriculum Mapping	
Notes or Resources	The Join Commission. Sentinel Event.
	https://www.jointcommission.org/en/resources/patient-safety-topics/sentinel-event/. 2020.
	American Society of Anesthesiologists. Standard for Postanesthesia Care.
	https://www.asahq.org/standards-and-guidelines/standards-for-postanesthesia-care.
	2020.
	● Apfelbaum JL, the Task Force on Postanesthetic Care, Silverstein JH, Chung FF. Practice
	guidelines for postanesthestic care: An updated report by the American Society of
	Anesthesiologists Task Force on Postanesthetic Care. <i>Anesthesiology</i> . 2013;118:291-
	307. https://anesthesiology.pubs.asahq.org/article.aspx?articleid=1918686 . 2020.

Patient Care 9: Critical Care Overall Intent: To provide care for the critically ill patient outside of the operating room	
Milestones	Examples
Level 1 Acquires data for the care of the critically-ill patient	Collects laboratory and imaging results in preparation for presenting during rounds
Recognizes when a patient is critically ill	Recognizes and reports respiratory failure, hemodynamic instability, and significant neurologic changes
Level 2 Interprets routine diagnostic data in the care of critically-ill patients	Identifies pulmonary edema on a chest imaging
Prioritizes the care of the critically-ill patient	Prioritizes need for diuresis before nutritional needs of a patient with pulmonary edema
Implements the care team's plan for a critically- ill patient	Orders diuretics and reassesses their impact on pulmonary edema
Level 3 Interprets advanced diagnostic data in the care of critically-ill patients, with supervision	With supervision: Evaluates the progression of pulmonary edema using point-of-care ultrasound Interprets a two-dimensional echocardiogram for global heart function
Prioritizes the care of multiple critically-ill patients, with supervision	Prioritizes the care of a patient with acute coronary syndrome over a patient with stable congestive heart failure
Develops and implements a comprehensive plan of care for the critically-ill patient, with supervision	Manages therapies for a patient with acute coronary syndrome
Level 4 Independently interprets advanced	Independently:
diagnostic data in the care of critically-ill patients	 Interprets a point of care ultrasound to see progression of pulmonary edema Interprets a two-dimensional echocardiogram for global heart function
Independently prioritizes the care of multiple critically-ill patients	Prioritizes the care of a patient with acute coronary syndrome over a patient with stable congestive heart failure
Develops and implements a comprehensive plan of care for the critically-ill patient	 Manages therapies for a patient with acute coronary syndrome with consultation as indicated
Level 5 Leads and deploys resources in the care of the critically-ill patient	Leads the team to consult with the cardiologist and mobilize the cath lab while managing therapies for a patient with acute coronary syndrome

Functions in a supervisory role managing all patients in a unit and the unit's resources	Recognizes a surgical emergency in a critically ill patient and mobilizes necessary resources to go to the operating room
	Leads rounds and appropriately assigns patients to members of the team based on
	patient acuity and resident experience
Assessment Models or Tools	Direct observation
	Mock orals
	Multisource feedback
	• OSCE
	Simulation
Curriculum Mapping	
Notes or Resources	• Ghaffar S, Pearse RM, Gillies MA. ICU admission after surgery: Who benefits?. Curr Opin
	Crit Care. 2017;23(5):424-429. https://pubmed.ncbi.nlm.nih.gov/28777159/ . 2020
	• Thompson SL, Lisco SJ. Postoperative Respiratory Failure. <i>Int Anesthesiol Clin</i> .
	2018;56(1):147-164. https://europepmc.org/article/med/29189437. 2020.
	Society of Critical Care Medicine. Guidelines Online.
	https://www.sccm.org/Research/Guidelines/Guidelines. 2020.

Patient Care 10: Regional (Peripheral and Neuraxial) Anesthesia Overall Intent: To appropriately use regional anesthesia techniques in the care of surgical and obstetric patients	
Milestones	Examples
Level 1 Describes anatomy relevant to regional anesthesia	Describes the innervation of the lower extremity
Prepares the patient and the equipment for common regional anesthesia techniques	Appropriately positions patient for a regional anesthetic
Describes potential complications of regional anesthesia	Describes the signs and symptoms of local anesthetic toxicity
Level 2 Describes indications and contraindications for regional anesthesia	Selects appropriate regional anesthetic technique for orthopedic surgery; cancels block when patient refuses
Performs regional anesthesia techniques, with direct supervision	Performs ultrasound-guided popliteal approach to sciatic nerve block with direct supervision
Recognizes and manages complications of regional anesthesia, with direct supervision	Uses focused history and physical exam to diagnose post-operative nerve injury following regional techniques, with direct supervision
Level 3 Develops a patient- and procedure- specific regional anesthesia plan, with supervision	Develops a plan for home-going peripheral nerve catheter placement for a fractured wrist, with supervision
Performs regional anesthesia techniques, with indirect supervision	Places an epidural in a laboring patient with indirect supervision
Recognizes and manages complications of regional anesthesia, with indirect supervision	Describe American Society of Regional Anesthesia and Pain Medicine (ASRA) guidelines for withholding antiplatelet and anticoagulation therapy prior to regional and neuraxial anesthesia and uses focused history and physical exam to diagnose and initiate treatment of an epidural hematoma in a patient following central neuraxial anesthesia, with indirect supervision
Level 4 Independently develops a patient- and procedure-specific regional anesthesia plan	Independently, develops a regional anesthesia/analgesia plan for a surgical patient with chronic pain
Independently performs regional anesthesia techniques	Independently performs and trouble shoots interscalene catheter placement

Independently recognizes and manages complications of regional anesthesia Level 5 Serves as a consultant on advanced or difficult regional techniques	Independently diagnoses epidural spread from a lumbar plexus catheter, discusses complication with patient/family, and chooses course of management Assists colleagues with placement of an epidural catheter in a morbidly obese patient with severe scoliosis
Develops institutional protocol for using regional anesthesia and managing complications	Collaborates with other health care team members to develop regional anesthesia- /analgesia-specific pathways for surgical procedures
Assessment Models or Tools	Direct observationOSCESimulation
Curriculum Mapping	•
Notes or Resources	 ASRA. Education. https://www.asra.com/education. 2020. The New York School of Regional Anesthesia (NYSORA). https://www.nysora.com/. 2020.

Medical Knowledge 1: Foundational Knowledge Overall Intent: To demonstrate knowledge of medical and surgical diseases and pharmacology as related to peri-operative care	
Milestones	Examples
Level 1 Demonstrates knowledge of pathophysiology and treatment of medical and surgical conditions	Describes the pathophysiology and management of hypertension, diabetes, and asthma
Identifies medications used to treat common comorbidities	Lists medications used to manage hypertension including angiotensin-converting enzyme (ACE) inhibitors and beta blockers
Level 2 Demonstrates knowledge of common medical and surgical disease, treatments, and populations as it relates to anesthetic care	Articulates potential complications of anesthesia administration such as bronchospasm and laryngospasm in a patient with asthma, upper respiratory infection, or chronic obstructive pulmonary disease
Demonstrates knowledge of pharmacology of medications routinely used in anesthetic care	 Demonstrates knowledge of pharmacology of beta agonists (e.g., albuterol, terbutaline, epinephrine) to treat bronchospastic diseases in the peri-operative period Describes the pharmacology of depolarizing and nondepolarizing neuromuscular blocking agents
Level 3 Demonstrates knowledge of complex medical and surgical disease, treatments, and populations as it relates to anesthetic care	Distinguishes pathophysiology of myasthenia gravis and Eaton-Lambert myasthenic syndrome in relation to anesthetic agents such as induction medications and neuromuscular blockers
Demonstrates knowledge of medications used in subspecialty areas (e.g., cardiac, obstetrics)	 Articulates the differences between mannitol and hypertonic saline for use in a neurosurgical patient with intracranial hypertension Correctly identifies the use and mechanisms of action of agents such as vasopressin, protamine, heparin, inhaled nitric oxide, etc.
Level 4 Demonstrates comprehensive knowledge of medical and surgical disease as it relates to the full spectrum of the patient's perioperative care	Plans, discusses and revises the perioperative management of a patient with unstable angina requiring emergency surgery
Demonstrates comprehensive knowledge of pharmacology in the setting of complex comorbidities	Describes the mechanism of heparin induced thrombocytopenia and suggests alternatives to anticoagulation prior to cardiopulmonary bypass
Level 5 Demonstrates scientific knowledge of uncommon, atypical, or complex conditions as it	Composes a plan for the peri-operative care of a patient with Fontan physiology for non-cardiac surgery

relates to the full spectrum of the patient's peri- operative care	
Participates in research related to pharmacology	Collaborates in a research project investigating properties of novel neuromuscular blocking agents
Assessment Models or Tools	Anesthesia Knowledge Test
	Basic exam
	Direct observation
	In-training exams
	Mock oral examinations
	Performance on question banks
Curriculum Mapping	
Notes or Resources	The American Board of Anesthesiology. Initial Certification in Anesthesiology. http://www.theaba.org/PDFs/BASIC-Exam/Basic-and-Advanced-ContentOutline . 2020.

Medical Knowledge 2: Clinical Reasoning Overall Intent: To develop a complete and prioritized differential diagnosis while minimizing the impact of cognitive errors	
Milestones	Examples
Level 1 Organizes and accurately summarizes information obtained from the patient evaluation to develop a clinical impression	Presents a focused patient history (shortness of breath, exercise intolerance) and findings on physical exam (gallop, hepatomegaly, edema) using appropriate terminology; summarizes findings with a concise impression (congestive heart failure)
Lists types of clinical reasoning errors	Describes confirmation bias, anchoring, and recall bias
Level 2 Integrates information from all sources to develop a basic differential diagnosis for common patient presentations	 Identifies an acute increase in airway pressure immediately after intubation with upsloping end tidal carbon dioxide (CO₂) tracing and listens to lung sounds as part of evaluation Recognizes acute bronchospasm as a leading cause of post intubation elevated airway pressures in a patient with history of asthma and wheezing on lung exam
Identifies clinical reasoning errors within patient care, with guidance	• Recognizes that failure of blood pressure cuff to cycle properly is not always a mechanical malfunction and palpates pulse and checks end tidal CO ₂ while notifying attending
Level 3 Develops a thorough and prioritized differential diagnosis for common patient presentations	Lists mucus plugging, mainstem intubation, and pneumothorax as possible etiologies in a patient with increased airway pressure, desaturation, and diminished breath sounds on one lung
Retrospectively applies clinical reasoning principles to identify errors	Recognizes fixation error after having given bronchodilators to a desaturating patient without confirming proper positioning of the endotracheal tube
Level 4 Develops prioritized differential diagnoses in complex patient presentations and incorporates subtle, unusual, or conflicting findings	Differentiates between phrenic nerve paralysis and pneumothorax in a patient with a supraclavicular block, and decreased lung sounds and hemodynamic decompensation after induction
Continually re-appraises one's clinical reasoning to improve patient care in real time	Without prompting, discusses with faculty members previous errors in reasoning and develops strategies to avoid these in future cases
Level 5 Coaches others to develop prioritized differential diagnoses in complex patient presentations	 Develops and teaches algorithms for use by residents for diagnosis and management of elevated peak airway pressures associated with hypoxia Develops a simulation-based curriculum for teaching clinical reasoning
Models how to recognize errors and reflect upon one's own clinical reasoning	Hosts a resident complications' conference and shares past errors to help educate peers
Assessment Models or Tools	Direct observation Multisource feedback

	Self-assessmentSimulation
Curriculum Mapping	
Notes or Resources	 Kempainen RR, Migeon MB, Wolf FM. Understanding our mistakes: A primer on errors in clinical reasoning. <i>Med Teach</i>. Mar;2003;25(2):177-181. https://pubmed.ncbi.nlm.nih.gov/12745527/. 2020. Norman GR, Monteiro SD, Sherbino J, Ilgen JS, Schmidt HG, Mamede S. The causes of errors in clinical reasoning: cognitive biases, knowledge deficits, and dual process thinking. <i>Academic Medicine</i>. 2017;92(1):23-30. https://journals.lww.com/academicmedicine/Fulltext/2017/01000/The_Causes_of_Errors_in_Clinical_Reasoning13.aspx 2020. Stiegler MP, Tung A. Cognitive processes in anesthesiology decision making. https://anesthesiology.pubs.asahq.org/article.aspx?articleid=1918006. 2020.

Systems-Based Practice 1: Patient Safety and Quality Improvement (QI)		
Overall Intent: To engage in the analysis and management of patient safety events, including relevant communication with patients,		
families, and health care professionals; to condu	Examples	
Level 1 Demonstrates knowledge of common events that impact patient safety	Lists patient misidentification or medication errors as common patient safety events	
Demonstrates knowledge of how to report patient safety events	Explains how to report errors in own health system	
Demonstrates knowledge of basic quality improvement methodologies and metrics	Describes fishbone tool	
Level 2 Identifies system factors that lead to patient safety events	• Identifies a recent change to the transfusion requisition form that did not include space for two-person verification to avoid an error	
Reports patient safety events through institutional reporting systems (simulated or actual)	 Identifies that a regional anesthesia consent form does not include laterality Reports lack of compliance with antibiotic administration through departmental or institutional reporting systems 	
Describes departmental quality improvement initiatives	Summarizes protocols to decrease surgical site infections	
Level 3 Participates in analysis of patient safety events (simulated or actual)	Assimilates patient data, evaluates the root cause, and presents the findings of a patient safety event	
Participates in disclosure of patient safety events to patients and families (simulated or actual)	Through simulation, communicates with patients/families about a medication administration error	
Participates in department quality improvement initiatives	Participates in a root cause analysis of duplicate acetaminophen administration in PACU	
Level 4 Conducts analysis of patient safety events and offers error prevention strategies (simulated or actual)	Collaborates with a team to conduct the analysis of intra-operative antibiotic administration errors and presents suggested policy and EHR design changes at a department meeting	
Discloses patient safety events to patients and families (simulated or actual)	Discusses with patient (family) an inadvertent double-dose of acetaminophen administration given to them due to hand-off error	

Demonstrates the skills required to identify, develop, implement, and analyze a quality improvement project	Initiates and develops a resident quality improvement project to improve peri-operative hand-offs and presents findings to the department
Level 5 Actively engages teams and processes to modify systems to prevent patient safety events	Assumes a leadership role at the departmental or institutional level for patient safety
Role models or mentors others in the disclosure of patient safety events	Conducts a simulation for disclosing patient safety events
Creates, implements, and assesses quality improvement initiatives at the institutional level or above	Initiates and completes a QI project to improve disclosure of serious adverse events to patients and families and shares results with stakeholders
Assessment Models or Tools	 Direct observation E-module multiple choice tests Multisource feedback Portfolio OSCE Reflection Simulation
Curriculum Mapping	
Notes or Resources	 Anesthesia Patient Safety Foundation. Patient Safety Initiatives. https://www.apsf.org/patient-safety-initiatives/. 2020. Institute of Healthcare Improvement. http://www.ihi.org/Pages/default.aspx. 2020.

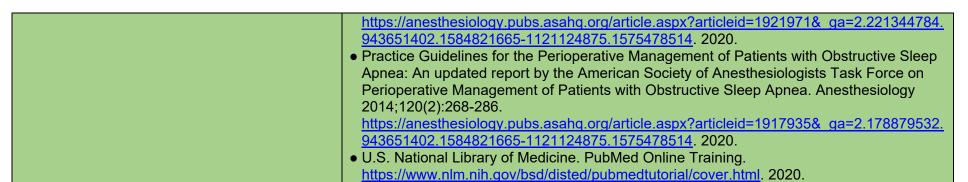
a specific patient population to ensure high-qua Milestones	Examples
Level 1 Demonstrates knowledge of care coordination	For a critically ill trauma patient, identifies the surgeons, anesthesiologists, nurses, social workers, and ICU pharmacist as members of the team
Identifies key elements for safe and effective transitions of care and hand-offs	Lists the essential components of a standardized tool for sign-out, care transition, and hand-offs
Demonstrates knowledge of population and community health needs and disparities	Identifies that inpatients may have different needs than ambulatory patients; identifies barriers to discharge home for ambulatory patients Identifies barriers in refilling medications for members of underserved populations.
Level 2 Coordinates care of patients in routine clinical situations effectively using the roles of the interprofessional team members	Identifies barriers in refilling medications for members of underserved populations Coordinates care with the PACU and primary medical team on arrival to PACU
Performs safe and effective transitions of care/hand-offs in routine clinical situations	Routinely uses a standardized tool for a stable patient during PACU sign-out
Identifies specific population and community health needs and inequities for their local population	• Identifies challenges in communicating with patients with communication barriers (e.g., non-English-speaking patients and families; hearing, visual or cognitive impairment;)
Level 3 Coordinates care of patients in complex clinical situations effectively using the roles of the interprofessional team members	Works with the patient, family, and members of the peri-operative team to coordinate the care of a patient with a do-not-resuscitate order
Performs safe and effective transitions of care/hand-offs in complex clinical situations	Routinely uses a standardized tool when transferring a patient to and from the ICU
Uses institutional resources effectively to meet the needs of a patient population and community	Follows institutional guidelines to provide safe care for a Jehovah's Witness patient undergoing coronary artery bypass surgery
Level 4 Role models effective coordination of patient-centered care among different disciplines and specialties	During ICU rounds, leads team members in approaching consultants to review cases/recommendations and arranges multidisciplinary rounds for the team

Role models and advocates for safe and effective transitions of care/hand-offs within and across health care delivery systems	Prior to rotating off the ICU service, proactively informs the incoming resident about a plan of care for a patient awaiting a liver transplant with multiple studies pending
Participates in changing and adapting practice to provide for the needs of specific populations	Assists in the design of protocols for discussing and managing blood product usage in patients who refuse blood products for religious reasons
Level 5 Analyzes the process of care coordination and participates in the design and implementation of improvements	Develops a program to arrange for pre-operative assessment of frailty in elderly patients
Improves quality of transitions of care within and across health care delivery systems to optimize patient outcomes	Devises a protocol to improve transitions from ICU to step down or monitored unit
Advocates for populations and communities with health care inequities in the peri-operative setting	 Leads development of telehealth support services for a community hospital ICU Partners with the multidisciplinary health care team to create an innovative approach to support disadvantaged patients in refilling medications
Assessment Models or Tools	 Direct observation Medical record (chart) audit Multisource feedback OSCE Quality metrics and goals mined from EHRs Review of sign-out tools, use and review of checklists
Curriculum Mapping	
Notes or Resources	 CDC. Population Health Training in Place Program (PH-TIPP). https://www.cdc.gov/pophealthtraining/whatis.html. 2020. Kaplan KJ. In pursuit of patient-centered care. March 2016. http://tissuepathology.com/2016/03/29/in-pursuit-of-patient-centered-care/#axzz5e7nSsAns. 2020. Skochelak SE, Hawkins RE, Lawson LE, Starr SR, Borkan JM, Gonzalo JD. AMA Education Consortium: Health Systems Science. 1st ed. Philadelphia, PA: Elsevier; 2016. https://commerce.ama-assn.org/store/ui/catalog/productDetail?product_id=prod2780003.2020.

Systems-Based Practice 3: Physician Role in Health Care Systems Overall Intent: To understand the physician's role in the complex health system and how to optimize the system to improve patient care and the health system's performance		
Milestones	Examples	
Level 1 Identifies key components of the complex health care system (e.g., hospital, skilled nursing facility, finance, personnel, technology)	 Articulates differences between ambulatory surgical center and inpatient hospital facilities Identifies that notes and records must meet billing and coding requirements 	
States factors impacting the costs of anesthetic care	Explains relative cost of anesthetic medications, monitors and supplies	
Level 2 Describes how components of a complex health care system are interrelated, and how this impacts patient care	Prioritizes planning for tracheostomy/gastrostomy for a patient with severe traumatic brain injury prior to discharge to a skilled nursing facility	
Documents anesthetic detail to facilitate accurate billing and reimbursement	 Ensures anesthetic procedure accurately reflects procedure performed Documents all Centers for Medicare & Medicaid Services (CMS)-required components of anesthetic care performed during procedure 	
Level 3 Discusses how individual practice affects the broader system (e.g., length of stay, readmission rates, clinical efficiency)	Ensures that patients with post-operative nausea and vomiting receive adjusted anesthetic plans and adequate prophylaxis to avoid unnecessary hospitalization	
Explains the impact of documentation on billing and reimbursement	Discusses the necessity of including the ultrasound image for an ultrasound guided procedure to receive reimbursement	
Level 4 Manages various components of the complex health care system to provide efficient and effective patient care and transition of care	Effectively works with the social work team to ensure interpretive services are available for non-English-speaking patients both pre- and post-operatively	
Practices and advocates for cost-effective patient care	Effectively plans and implements anesthetic to promote enhanced recovery and rapid discharge	
Level 5 Advocates for or leads systems change that enhances high-value, efficient, and effective patient care	Works with peri-operative teams to develop and implement enhanced recovery protocols for surgical service lines	
Engages in external activities related to advocacy for cost-effective care	 Improves informed consent process for non-English-speaking patients requiring interpreter services 	
Assessment Models or Tools	Direct observation	

	Medical record (chart) audit
	Patient satisfaction data
	Portfolio
Curriculum Mapping	
Notes or Resources	 Agency for Healthcare Research and Quality. Measuring the Quality of Physician Care. https://www.ahrq.gov/talkingquality/measures/setting/physician/index.html. 2020. AHRQ. Major Physician Measurement Sets. https://www.ahrq.gov/talkingquality/measures/setting/physician/measurement-sets.html. 2020. Andreae MH, Gabry JS, Goodrich B, White RS, Hall C. Antiemetic prophylaxis as a marker of health care disparities in the National Anesthesia Clinical Outcomes Registry. Anesth Analg. 2018;126(2):588-599. https://journals.lww.com/anesthesia-analgesia/Fulltext/2018/02000/Antiemetic Prophylaxis as a Marker of Health Care.35.aspx. 2020. Dzau VJ, McClellan M, Burke S, et al. Vital directions for health and health care: priorities from a National Academy of Medicine Initiative. NAM Perspectives. Discussion Paper, National Academy of Medicine, Washington, DC. https://nam.edu/vital-directions-for-health-health-care-priorities-from-a-national-academy-of-medicine-initiative/. 2020. Teja BJ, Sutherland TN, Barnett SR, Talmor DS. Cost-effectiveness research in anesthesiology. Anesth Analg. 2018;127(5):1196-1201.
	anesthesiology. <i>Anesth Analg.</i> 2018;127(5):1196-1201. https://pubmed.ncbi.nlm.nih.gov/29570150/. 2020.

Practice-Based Learning and Improvement 1: Evidence-Based and Informed Practice Overall Intent: To incorporate evidence and patient values into clinical practice	
Milestones	Examples
Level 1 Accesses and uses evidence in routine patient care	• Reviews the most recent practice advisory for pre-anesthesia evaluation and applies it in the pre-operative evaluation clinic
Level 2 Articulates clinical questions and elicits patient preferences and values to guide evidence-based care	In a patient with congestive heart failure, calculates and discusses peri-operative surgical risk, and solicits patient perspective regarding peri-operative care
Level 3 Locates and applies the best available evidence, integrated with patient preference, to the care of complex patients	 Obtains, discusses, and applies evidence for the peri-operative management of a patient with coronary artery stents Understands and appropriately uses clinical practice guidelines for the peri-operative management of a patient with obstructive sleep apnea while eliciting their preferences
Level 4 Appraises and applies evidence, even in the face of uncertainty and conflicting evidence, to guide individualized care	 Accesses the primary literature to discuss current evidence about anesthesia and the developing brain and guide peri-operative care Reviews primary literature regarding administration of blood products in the peri-operative setting
Level 5 Coaches others to appraise and apply evidence for complex patients and/or participates in the development of guidelines	 Leads clinical teaching on application of best practices in peri-operative blood product management outside the operative room Reviews evidence and develops processes to lower environmental contamination and decrease waste in the operating room and perioperative arena As part of a team, develops airway protocols and rapid response teams for hospitals
Assessment Models or Tools	 Direct observation Oral or written examinations Oral presentations Research and quality improvement projects
Curriculum Mapping	
Notes or Resources	 ACS. Risk Calculator. https://riskcalculator.facs.org/RiskCalculator/PatientInfo.jsp. 2020. ASA. Standards and Guidelines. https://www.asahq.org/standards-and-guidelines. 2020. Practice Advisory for Preanesthesia Evaluation: An updated report by the American Society of Anesthesiologists Task Force on Preanesthesia Evaluation. Anesthesiology.2012;116(3):522-538. <a anesthesiology.2009;110(1):22-23"="" href="https://anesthesiology.pubs.asahq.org/article.aspx?articleid=2443414&ga=2.145847356.g43651402.1584821665-1121124875.1575478514. 2020. Practice Alert for the Perioperative Management of Patients with Coronary Artery Stents: A report by the American Society of Anesthesiologists Committee on Standards and Practice Parameters. Anesthesiology.2009;110(1):22-23.



Practice-Based Learning and II	mprovement 2: Reflective Practice and Commitment to Personal Growth
Overall Intent: To seek clinical performance information with the intent to improve care; to reflect on all domains of practice, personal	
interactions, and behaviors, and their impact on colleagues and patients (reflective mindfulness); to develop clear objectives and goals for	
improvement in some form of a learning plan	_
Milestones	Examples
Level 1 Accepts responsibility for personal and professional development by establishing goals	Completes self-reflective goals prior to meeting with the program director
Identifies the factors that contribute to	Identifies gaps in knowledge of mechanisms of drug action
performance deficits	Identifies that fatigue, stressors and perceived life-work imbalance contribute to performance deficits
Actively seeks opportunities to improve	 Asks for feedback from patients, families, and patient care team members Uses institutional provided resources to balance personal/professional commitments and obligations
Level 2 Demonstrates openness to performance data (feedback and other input) to form goals	Integrates feedback to adjust peri-operative management of patients with history of post-operative nausea and vomiting
Analyzes and acknowledges the factors that contribute to performance deficits	Assesses time management skills and how they impact turnovers and on-time starts
Designs and implements a learning plan, with prompting	When prompted, develops individual education plan to improve their evaluation of patients with a history of post-operative nausea and vomiting
Level 3 Seeks performance data episodically, with adaptability and humility	Obtains chart data to determine incidence of post-operative nausea and vomiting in own patients, in association with post-operative nausea and vomiting preventative medications
Institutes behavioral change(s) to improve performance	Completes focused literature review before providing anesthesia
Independently creates and implements a learning plan	Implements strategies that improve behaviors such as trust, interdependence, genuineness, empathy, risk, team building, and success
Level 4 Intentionally seeks performance data consistently, with adaptability and humility	Obtains a quarterly chart audit to determine incidence of post-operative nausea and vomiting in own patients and alters practice accordingly
Considers alternatives to improve performance	After patient encounter, debriefs with the attending and other patient care team members to optimize future collaboration in the care of the patient and family

Integrates performance data to adapt the learning plan Level 5 Role models consistently seeking performance data, with adaptability and humility Models reflective practice	 Based on audit of incidence of post-operative nausea and vomiting in own patients, identifies knowledge gaps and reads current practice guidelines to improve care Shares instances of near misses with more junior learners Shares own performance gaps and adapted plan with other learners Identifies and shares strategies to improve central line placement based on previously received feedback
Facilitates the design and implementation of learning plans for others	Assists more junior residents in developing their individualized learning plans
Assessment Models or Tools	Direct observation Devices of learning plan
Curriculum Mapping	Review of learning plan
Notes or Resources	 Burke AE, Benson B, Englander R, Carraccio C, Hicks PJ. Domain of competence: practice-based learning and improvement. <i>Acad Pediatr</i>. 2014;14:S38-S54. https://pubmed.ncbi.nlm.nih.gov/24602636/. 2020. Hojat M, Veloski JJ, Gonnella JS. Measurement and correlates of physicians' lifelong learning. <i>Academic Medicine</i>. 2009;84(8):1066-1074. https://journals.lww.com/academicmedicine/fulltext/2009/08000/Measurement and Correlates of Physicians Lifelong.21.aspx. 2020. Lockspeiser TM, Schmitter PA, Lane JL, Hanson JL, Rosenberg AA, Park YS. Assessing residents' written learning goals and goal writing skill: validity evidence for the learning goal scoring rubric. <i>Academic Medicine</i>. 2013;88(10):1558-1563. https://journals.lww.com/academicmedicine/fulltext/2013/10000/Assessing Residents Written Learning Goals and.39.aspx. 2020. Reed S, Lockspeiser TM, Burke A, et al. Practical suggestions for the creation and use of meaningful learning goals in graduate medical education. <i>Academic Pediatrics</i>. 2016;16(1):20-24. https://www.academicpedsjnl.net/article/S1876-2859(15)00333-2/pdf. 2020.

	Professionalism 1: Professional Behavior and Ethical Principles	
Overall Intent: To recognize and address lapses in ethical and professional behavior, demonstrates ethical and professional behaviors, and		
use appropriate resources for managing ethical Milestones	and professional dilemmas Examples	
Level 1 Identifies potential triggers for	Describes the impact of fatigue on clinical performance	
professionalism lapses	Recognizes that personal "bias" may interfere with professionalism	
Describes when and how to report lapses in professionalism	 Identifies fatigue and lists available resources to mitigate impact from fatigue Describes institutional safety reporting systems to report a near miss, a process problem or patient event 	
Demonstrates knowledge of the ethical principles underlying patient care	 Articulates how the principle of "do no harm" applies to a patient who may not need a central line even though the learning opportunity exists Discusses the basic principles underlying ethics (e.g., beneficence, nonmaleficence, justice, autonomy) and professionalism (e.g., professional values and commitments), and how they apply in various situations (e.g., informed consent process) 	
Level 2 Demonstrates insight into professional behavior in routine situations	 Respectfully approaches a resident who is late to call shift about the importance of being on time Maintains patient confidentiality in public situations 	
Takes responsibility for one's own professionalism lapses	Notifies appropriate supervisor in a timely way when unable to fulfill a responsibility	
Analyzes straightforward situations using ethical principles	 Identifies and applies ethical principles involved in informed consent when the resident is unclear of all of the risks Identifies surrogate for impaired patients 	
Level 3 Demonstrates professional behavior in complex or stressful situations	 Appropriately responds to a distraught family member, following a peri-operative complication Appropriately handles conversations in the operating room during stressful situations such as acute blood loss and hemodynamic instability 	
Recognizes need to seek help in managing and resolving complex interpersonal situations	After noticing a colleague's inappropriate social media post, reviews policies related to posting of content and seeks guidance	
Analyzes complex situations using ethical principles	Offers treatment options for a terminally ill patient, free of bias, while recognizing own limitations, and consistently honoring the patient's choice	

	Reviews Jehovah's witness institutional policies and offers options for peri-operative management
Level 4 Recognizes situations that may trigger	Actively solicits the perspectives of others
professionalism lapses and intervenes to prevent lapses in oneself	Models respect for patients and promotes the same from colleagues, when a patient has been waiting an excessively long time for their surgery
Actively solicits help and acts on recommendations to resolve complex interpersonal situations	Recognizes and uses ethics consults, literature, risk-management/legal counsel in order to resolve ethical dilemmas
Recognizes and utilizes resources for managing and resolving ethical dilemmas	 Obtains institutional guidance on obtaining a consent for blood transfusion in pediatric Jehovah's Witness patients Recognizes and manages situations of medical futility
Level 5 Coaches others when their behavior	Coaches others when their behavior fails to meet professional expectations and creates a
	performance improvement plan to prevent recurrence
fails to meet professional expectations	performance improvement plan to prevent recurrence
Identifies and seeks to address system-level	● Identifies and seeks to address system-wide factors or barriers to promoting a culture of
factors that induce or exacerbate ethical	ethical behavior through participation in a work group, committee, or taskforce (e.g., ethics
problems or impede their resolution	committee or an ethics subcommittee, risk management committee, root cause analysis
problems of impede their resolution	review, patient safety or satisfaction committee, professionalism work group, Institutional
	Review Board, resident grievance committee)
Assessment Models or Tools	Direct observation
	Global evaluation
	Multisource feedback
	Oral or written self-reflection
	• OSCE
	Simulation
Curriculum Mapping	
Notes or Resources	• ASA. ASA Code of Ethics. https://www.asanet.org/code-ethics . 2020.
	American Medical Association. Ethics.

• Levinson W, Ginsburg S, Hafferty FW, Lucey CR. *Understanding Medical Professionalism*. 1st ed. New York, NY: McGraw-Hill Education; 2014.

Professionalism 2: Accountability/Conscientiousness Overall Intent: To take responsibility for one's own actions and the impact on patients and other members of the health care team	
Milestones	Examples
Level 1 Responds promptly to requests or reminders to complete tasks	Responds promptly to reminders from program administrator to complete work hour logs Attends conferences and other educational activities on time
Takes responsibility for failure to complete tasks	Apologizes to team member(s) for unprofessional behavior without prompting
Level 2 Performs tasks and responsibilities in a timely manner	Completes administrative tasks, documents safety modules, procedure review, and licensing requirements by specified due date
Recognizes situations that may impact one's own ability to complete tasks and responsibilities in a timely manner	Before going out of town, completes tasks in anticipation of lack of computer access while traveling
Level 3 Performs tasks and responsibilities in a timely manner with appropriate attention to detail in routine situations	 Notifies attending of multiple competing demands on call, appropriately triages tasks, and asks for assistance from other residents or faculty members as needed Appropriately notifies residents and fellows on day service about overnight call events during transition of care or hand-off in order to avoid patient safety issues and compromise of patient care
Takes responsibility for tasks not completed in a timely manner and identifies strategies to prevent recurrence	Apologizes to team member(s) for unprofessional behavior without prompting, offers restitution if possible and through self-reflection identifies root cause of failure
Level 4 Prioritizes tasks and responsibilities in a timely manner with appropriate attention to detail in complex or stressful situations	Takes responsibility for inadvertently omitting key patient information during hand-off and professionally discusses with the patient, family and interprofessional team
Proactively implements strategies to ensure that the needs of patients, teams, and systems are met	Follows-up with a patient who had a complicated epidural placement after being discharged from the hospital to evaluate for post-dural puncture headache
Level 5 Designs and implements an institutional systems approach to ensure timely task completion and shared responsibility	 Coordinates a multidisciplinary team to facilitate ICU transfers throughout the institution Leads multidisciplinary team in peri-operative root cause analysis to improve system practices around infection control
Assessment Models or Tools	 Compliance with deadlines and timelines Direct observation Global evaluations Multisource feedback

	Self-evaluations and reflective toolsSimulation
Curriculum Mapping	
Notes or Resources	ASA. ASA Code of Ethics. https://www.asanet.org/code-ethics . 2020.
	Code of conduct from fellow/resident institutional manual
	Expectations of residency program regarding accountability and professionalism

Professionalism 3: Well-Being Overall Intent: To identify, use, manage, improve, and seek help for personal and professional well-being for self and others	
Milestones	Examples
Level 1 Recognizes the importance of addressing personal and professional well-being	 Acknowledges own response to patient's fatal genetic diagnosis Is receptive to feedback on missed emotional cues after a family meeting Discusses well-being concerns as they might affect performance
Level 2 Lists available resources for personal and professional well-being	Independently identifies and communicates impact of a personal family tragedy
Describes institutional resources that are meant to promote well-being	 Completes e-learning modules (or other modality) related to fatigue management Demonstrates how to access an institutional crisis line Independently identifies the stress of relationship issues, difficult patients, and financial pressures, and seeks help
Level 3 With assistance, proposes a plan to promote personal and professional well-being	With the multidisciplinary team, develops a reflective response to deal with personal impact of difficult patient encounters and disclosures Identifies institutionally sponsored wellness programs
Recognizes which institutional factors affect well-being	 Integrates feedback from the multidisciplinary team to develop a plan for identifying and responding to emotional cues during the next family meeting With supervision, assists in developing a personal learning or action plan to address factors potentially contributing to burnout
Level 4 Independently develops a plan to promote personal and professional well-being	Independently identifies ways to manage personal stress
Describes institutional factors that positively and/or negatively affect well-being	Self-assesses and seeks additional feedback on skills responding to emotional cues during a family meeting
	Works to prevent, mitigate and intervene early during stressful periods in the resident peer group
Level 5 Creates institutional-level interventions that promote colleagues' well-being	Assists in organizational efforts to address clinician well-being after patient diagnosis/prognosis/death Works with multidisciplinary team to develop a feedback framework for learners around family meetings
Describes institutional programs designed to examine systemic contributors to burnout	Establishes a mindfulness program open to all employees
Assessment Models or Tools	Direct observation

	Group interview or discussions for team activities Individual interview
	Institutional online training modules
	Self-assessment and personal learning plan
Curriculum Mapping	
Notes or Resources	 This subcompetency is not intended to evaluate a resident's well-being, but to ensure each resident has the fundamental knowledge of factors that impact well-being, the mechanisms by which those factors impact well-being, and available resources and tools to improve well-being. ACGME. "Well-Being Tools and Resources." https://dl.acgme.org/pages/well-being-tools-resources. Accessed 2022. American Board of Pediatrics. "Entrustable Professional Activities for Subspecialties." https://www.abp.org/content/entrustable-professional-activities-subspecialties. Accessed 2022. American Board of Pediatrics. "Medical Professionalism." https://www.abp.org/content/medical-professionalism. Accessed 2020. Hicks PJ, Schumacher D, Guralnick S, Carraccio C, Burke AE. Domain of competence: personal and professional development. Acad Pediatr. 2014;14(2 Suppl):S80-97. https://linkinghub.elsevier.com/retrieve/pii/S1876-2859(13)00332-X. 2020. Local resources, including Employee Assistance Plan (EAP)

Interpersonal and Communication Skills 1: Patient- and Family-Centered Communication Overall Intent: To deliberately use language and behaviors to form constructive relationships with patients, to identify communication barriers including self-reflection on personal biases, and minimize them in the doctor-patient relationships; to organize and lead communication around shared decision making **Examples Milestones** • Introduces self and faculty member, identifies patient and others in the room, and Level 1 Communicates with patients and their families in an understandable and respectful engages all parties in health care discussion manner Provides timely updates to patients and patients' • Provides updates to the family after an unanticipated ICU admission families Level 2 Customizes communication in the Avoids medical jargon and restates patient perspective when discussing general versus setting of personal biases and barriers with regional anesthesia patients and patients' families Actively listens to patients and patients' families Responds to questions regarding the risks of regional anesthesia techniques to elicit patient preferences and expectations Level 3 Explains complex and difficult • Acknowledges patient's request for a do not resuscitate order in the operating room and information to patients and patients' families explains the options Uses shared decision making to make a Following a discussion of the risks and benefits of regional anesthesia, elicits patient and personalized care plan family preference regarding regional versus general anesthesia; documents discussion and preference in emergency medical room • Explains the risks of neurocognitive dysfunction to parents of a neonate prior to Level 4 Facilitates difficult discussions with patients and patients' families administration of anesthesia • Explains to a patient and their family medical reasoning behind canceling their procedure Effectively negotiates and manages conflict among patients, patients' families, and the Explains causes and treatment of a corneal abrasion during post-operative visits health care team **Level 5** Mentors others in the facilitation of • Leads a discussion group on personal experience of moral distress crucial conversations Mentors others in conflict resolution Develops a residency curriculum on health care disparities which addresses unconscious bias • Serves on a hospital bioethics committee **Assessment Models or Tools** Direct observation OSCE

	 Self-assessment including self-reflection exercises Standardized patients
Curriculum Mapping	
Notes or Resources	 Laidlaw A, Hart J. Communication skills: an essential component of medical curricula. Part I: Assessment of clinical communication: AMEE Guide No. 51. <i>Med Teach</i>. 2011;33(1):6-8. https://www.tandfonline.com/doi/full/10.3109/0142159X.2011.531170. 2020. Makoul G. Essential elements of communication in medical encounters: The Kalamazoo consensus statement. <i>Acad Med</i>. 2001;76:390-393. https://pubmed.ncbi.nlm.nih.gov/11299158/. 2020. Makoul G. The SEGUE Framework for teaching and assessing communication skills. Patient Educ Couns. 2001;45(1):23-34. https://pubmed.ncbi.nlm.nih.gov/11602365/ 2020. Symons AB, Swanson A, McGuigan D, Orrange S, Akl EA. A tool for self-assessment of communication skills and professionalism in residents. https://bmcmededuc.biomedcentral.com/articles/10.1186/1472-6920-9-1. 2020.

Interpersonal and Communication Skills 2: Interprofessional and Team Communication Overall Intent: To effectively communicate with the health care team, including consultants, in both straightforward and complex situations **Milestones Examples** • Consults cardiology for a patient with a history of angina and limited exercise capacity, Level 1 Respectfully requests or receives relays the diagnosis and respectfully requests a pharmacological stress test consultations Uses language that values all members of the Receives an acute pain consult request, asks clarifying questions politely, and expresses health care team appreciation for the motivation behind the consult request Respectfully receives feedback from the health Acknowledges the contribution of each member of the patient care team to the patient care team Level 2 Clearly, concisely and promptly • Communicates pre-operative plans with the attending anesthesiologist concisely in a requests or responds to a consultation timely manner Communicates information effectively with all • Communicates intra-operative events to the surgical staff and attending anesthesiologist clearly and concisely in an organized and timely manner health care team members Solicits feedback on performance as a member Conducts post-operative visits and discusses patient complications with supervising of the health care team attending while reflecting on personal role in the patient's care Level 3 Uses closed-loop communication to • While leading an intra-operative resuscitation, clearly delegates tasks and asks if team verify understanding members understand their roles • Asks other members of the health care team to repeat back recommendations to ensure understanding Adapts communication style to fit team needs • When receiving treatment recommendations from an attending physician, repeats back the plan to ensure understanding Communicates concerns and provides feedback • Provides constructive feedback to a medical student during IV insertion to peers and learners Level 4 Coordinates recommendations from • Collaborates with surgical colleagues to plan for post-operative analgesia in a patient on different members of the health care team to buprenorphine optimize patient care Maintains effective communication in crisis • Explains rationale for institution of the massive transfusion protocol during intra-operative situations hemorrhage

Communicates constructive feedback to	Alerts to a breech in sterility for a line placement by a faculty member
superiors	Cautions faculty member about an imminent medication administration error
Level 5 Role models flexible communication strategies that value input from all health care team members, resolving conflict when needed	Mediates a conflict resolution between different members of the health care team
Leads an after-event debrief of the health care team	Leads a post-code team debriefing
Facilitates regular health care team-based feedback in complex situations	Prompts a post-case sign-out after a case requiring a massive transfusion and ICU care
Assessment Models or Tools	Direct observation
	Global assessment
	Medical record (chart) audit
	Multisource feedback
	Simulation
Curriculum Mapping	•
Notes or Resources	 AHRQ. Curriculum Materials. https://www.ahrq.gov/teamstepps/curriculum-materials.html. Tait AR, Teig MK, Voepel-Lewis T. Informed consent for anesthesia: A review of practice and startegies for optimizing the consent process. Can J Anaesth. 2014;61(9):832-842. https://pubmed.ncbi.nlm.nih.gov/24898765/. 2020. Dehon E, Simpson K, Fowler D, Jones A. Development of the faculty 360. MedEdPORTAL. 2015;11:10174. https://www.mededportal.org/publication/10174/. 2020. Green M, Parrott T, Cook G., Improving your communication skills. BMJ. 2012;344:e357. https://www.bmj.com/content/344/bmj.e357. 2020. Henry SG, Holmboe ES, Frankel RM. Evidence-based competencies for improving communication skills in graduate medical education: a review with suggestions for implementation. Med Teach. 2013;35(5):395-403. https://www.tandfonline.com/doi/full/10.3109/0142159X.2013.769677. 2020. Roth CG, Eldin KW, Padmanabhan V, Freidman EM. Twelve tips for the introduction of emotional intelligence in medical education. Med Teach. 2018:1-4. https://www.tandfonline.com/doi/full/10.1080/0142159X.2018.1481499. 2020.

Interpersonal and Communication Skills 3: Communication within Health Care Systems Overall Intent: To effectively communicate using a variety of methods	
Milestones	Examples
Level 1 Accurately records information in the patient record; demonstrates judicious use of documentation shortcuts	Documentation is accurate but may include extraneous information
Safeguards patient personal health information	Avoids talking about patients in the elevator, public spaces, or on social media
Communicates through appropriate channels as required by institutional policy	 Identifies institutional and departmental communication hierarchy for concerns and safety issues Only uses secure communication modalities when sharing protected health information
Level 2 Accurately records information in the anesthetic record for basic cases	Completes all components of the intra-operative record in a timely manner
Documents required data in formats specified by institutional policy	 Completes intubation note for an urgent ICU intubation using the appropriate template and correct elements Correctly uses the institutional system to file a report of a safety issue.
Respectfully communicates concerns about the system	Recognizes that a communication breakdown has happened and respectfully brings the breakdown to the attention of the chief resident or faculty member
Level 3 Accurately records information in the anesthetic record and communicates complex care decisions for complex cases	Documents critical event notes in the medical record concisely and in a timely manner
Appropriately selects direct and indirect forms of communication based on context	 Follows up with a patient in person regarding a difficult intubation Provides a written handout on risks of sugammadex and contraception
Respectfully communicates concerns about the system and contributes to solutions	Knows when to direct concerns locally, departmentally, or institutionally, ie., appropriate escalation
Level 4 Uses medical record functionality to highlight challenges in anesthetic care to facilitate future peri-operative management	Creates consistently accurate, organized, and concise documentation, frequently incorporating anticipatory guidance
Models exemplary written or verbal communication	Creates exemplary pre-operative assessments that are used by a more senior resident to teach others

Uses appropriate channels to offer clear and constructive suggestions to improve the system Level 5 Explores innovative uses of the medical record to facilitate peri-operative management	 Talks directly to an emergency department physician (or surgical colleague) about breakdowns in communication in order to prevent recurrence Leads a task force established by the hospital QI committee to develop a plan to improve house staff hand-offs
Guides departmental or institutional policies and procedures around communication	Actively participates in a committee to develop a pandemic disaster response plan
Initiates difficult conversations with appropriate stakeholders to improve the system	Contacts hospital leadership to discuss ways to improve resident well-being
Assessment Models or Tools	 Direct observation Medical record (chart) audit Multisource feedback OSCE Simulation
Curriculum Mapping	
Notes or Resources	 APSF. Improving Post Anesthesia Care Unit (PACU) Handoff By Implementing a Succinct Checklist. https://lhatrustfunds.com/wp-content/uploads/2015/07/PACU-handoff.pdf. 2020. Bierman JA, Hufmeyer KK, Liss DT, Weaver AC, Heiman HL. Promoting responsible electronic documentation: validity evidence for a checklist to assess progress notes in the electronic health record. https://www.tandfonline.com/doi/full/10.1080/10401334.2017.1303385. 2020. Haig KM, Sutton S, Whittington J. SBAR: a shared mental model for improving communication between clinicians. https://www.jointcommissionjournal.com/article/S1553-7250(06)32022-3/fulltext. 2020. Starmer AJ, et al. I-pass, a mnemonic to standardize verbal handoffs.

In an effort to aid programs in the transition to using the new version of the Milestones, the original Milestones 1.0 have been mapped to the new Milestones 2.0. Also indicated below are where the subcompetencies are similar between versions. These are not necessarily exact matches but are areas that include some of the same elements. Note that not all subcompetencies map between versions. Inclusion or exclusion of any subcompetency does not change the educational value or impact on curriculum or assessment.

Milestones 1.0	Milestones 2.0
PC1: Pre-anesthetic Patient Evaluation, Assessment, and Preparation	PC1: Pre-Anesthetic Evaluation
PC2: Anesthetic Plan and Conduct	PC2: Peri-Operative Care and Management
	PC4: Intra-Operative Care
PC3: Peri-procedural pain management	PC3: Application and Interpretation of Monitors
PC4: Management of peri-anesthetic complications	PC8: Post-Operative Care
PC5: Crisis management	PC7: Situational Awareness and Crisis Management
PC6: Triage and management of the critically ill patient in a non-operative setting	PC8: Post-Operative Care PC9: Critical Care
PC7: Acute, chronic, and cancer-related pain consultation and management	PC2: Peri-Operative Care and Management PC6: Point of Care Ultrasound
PC8: Technical skills: Airway management	PC5: Airway Management
PC9: Technical skills: Use and Interpretation of Monitoring and Equipment	PC3: Application and Interpretation of Monitors
PC10: Technical skills: Regional anesthesia	PC10: Regional (Peripheral and Neuraxial) Anesthesia
MK1: Knowledge of biomedical, clinical, epidemiological, and social- behavioral sciences as outlined in the American Board of Anesthesiology Content Outline	MK1: Foundational Knowledge
No match	MK2: Clinical Reasoning
SBP1: Coordination of patient care within the health care system	SBP2: System Navigation for Patient-Centered Care
SBP2: Patient Safety and Quality Improvement	SBP1: Patient Safety and Quality Improvement
No match	SBP3: Physician Role in Health Care Systems

PBLI1: Incorporation of quality improvement and patient safety initiatives into personal practice	SBP1: Patient Safety and Quality Improvement
PBLI2: Analysis of practice to identify areas in need of improvement	PBLI2: Reflective Practice and Commitment to Personal Growth
PBLI3: Self-directed learning	PBLI1: Evidence-Based and Informed Practice
	PBLI2: Reflective Practice and Commitment to Personal Growth
PBLI4: Education of patient, families, students, residents, and other health professionals	No match
PROF1: Responsibility to patients, families, and society	PROF1: Professional Behavior and Ethical Principles
PROF2: Honesty, integrity, and ethical behavior	PROF1: Professional Behavior and Ethical Principles
PROF3: Commitment to institution, department, and colleagues	PROF2: Accountability/ Conscientiousness
PROF4: Receiving and giving feedback	PBLI2: Reflective Practice and Commitment to Personal Growth
PROF5: Responsibility to maintain personal emotional, physical, and mental health	PROF2: Accountability/ Conscientiousness PROF3: Self-Awareness and Well-Being
ICS1: Communication with patients and families	ICS1: Patient and Family-Centered Communication
ICS2: Communication with other professionals	ICS2: Interprofessional and Team Communication
ICS3: Team and leadership skills	ICS2: Interprofessional and Team Communication
No match	ICS3: Communication within Health Care Systems

Available Milestones Resources

Milestones 2.0: Assessment, Implementation, and Clinical Competency Committees Supplement, 2021 - https://meridian.allenpress.com/jgme/issue/13/2s

Milestones Guidebooks: https://www.acgme.org/milestones/resources/

- Assessment Guidebook
- Clinical Competency Committee Guidebook
- Clinical Competency Committee Guidebook Executive Summaries
- Implementation Guidebook
- Milestones Guidebook

Milestones Guidebook for Residents and Fellows: https://www.acgme.org/residents-and-fellows/the-acgme-for-residents-and-fellows/

- Milestones Guidebook for Residents and Fellows
- Milestones Guidebook for Residents and Fellows Presentation
- Milestones 2.0 Guide Sheet for Residents and Fellows

Milestones Research and Reports: https://www.acgme.org/milestones/research/

- Milestones National Report, updated each fall
- Milestones Predictive Probability Report, updated each fall
- Milestones Bibliography, updated twice each year

Developing Faculty Competencies in Assessment courses - https://www.acgme.org/meetings-and-educational-activities/courses-and-workshops/developing-faculty-competencies-in-assessment/

Assessment Tool: Direct Observation of Clinical Care (DOCC) - https://dl.acgme.org/pages/assessment

Assessment Tool: Teamwork Effectiveness Assessment Module (TEAM) - https://team.acgme.org/

Improving Assessment Using Direct Observation Toolkit - https://dl.acgme.org/pages/acgme-faculty-development-toolkit-improving-assessment-using-direct-observation

Learn at ACGME has several courses on Assessment and Milestones - https://dl.acgme.org/